



KS1 African Explorers



KS1 African Explorers

This resource is designed to promote and support children's enthusiasm for discovering Africa and its wildlife for the first time. The starter activity 'Getting ready to go' is aimed at thinking about some of the different habitats there are in Africa, and the different conditions there. The next two activities are for a visit to Marwell Zoo, where the children look out for African animals and complete a fact file on three of their favourites. The final activity, 'Explorer's journal', is designed to help children record their day at Marwell and should be completed back at school. A map of African animals at Marwell has also been included.

Curriculum Links

SCIENCE

Working scientifically

gathering and recording data to help in answering questions

Year 1 Animals, including humans

• identify and name a variety of common animals including fish, amphibians, reptiles, birds and mammals

Year 2 Living things and their habitats

- identify that most living things live in habitats to which they are suited and describe how different habitats provide for the basic needs of different kinds of animals and plants, and how they depend on each other
- identify and name a variety of plants and animals in their habitats, including micro-habitats

GEOGRAPHY Human and physical geography

ART AND DESIGN



Getting Ready to Go

Africa is full of lots of different **habitats**.

A habitat is the type of place where an animal lives.

Draw lines to match each habitat to the things you might need if you were going there. Some items might be useful for more than one habitat!



Mountains



Desert





Grassland



Rainforest



African Animal Spotter's Guide



On your journey around Marwell, be on the lookout for animals that come from Africa. You can see some of them in the pictures below. Keep track of which ones you've found by ticking them off as you go along.



Giraffe



Pygmy hippo



Zebra



Ostrich



Yellow mongoose



Scimitar-horned oryx



White rhino



Serval



Roan Antelope



Meerkat



Okapi



Bongo



Red River Hog



Dorcus Gazelle



Egyptian tortoise



African Explorer's Logbook 1

Every good explorer keeps a logbook of all the amazing new animals they discover. Choose 3 of your favourite African animals you have seen at Marwell and fill in as much information as you can on the 3 logbook pages!

Animal's name:

Draw what its footprint would look like here:

What does it like to eat?



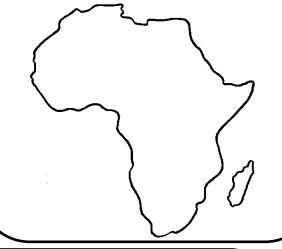
MEAT

or Pl

PLANTS

Draw any interesting patterns it has here:

Colour in the parts of Africa where it is found:



Which habitat can you find it in?



GRASSLAND



MOUNTAINS



RAINFOREST



DESERT



African Explorer's Logbook 2

Animal's name:

Draw what its footprint would look like here:

What does it like to eat?





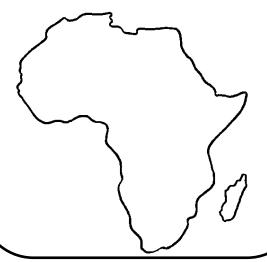
MEAT

or

PLANTS

Draw any interesting patterns it has here:

Colour in the parts of Africa where it is found:



Which habitat can you find it in?



GRASSLAND



MOUNTAINS



RAINFOREST



DESERT



African Explorer's Logbook 3

Animal's name:

Draw what its footprint would look like here:

What does it like to eat?





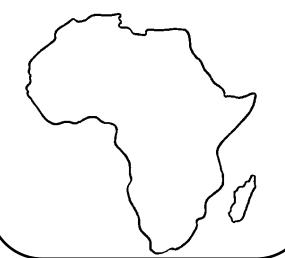
MEAT

or

PLANTS

Draw any interesting patterns it has here:

Colour in the parts of Africa where it is found:



Which habitat can you find it in?



GRASSLAND



MOUNTAINS



RAINFOREST



DESERT



Explorer's Journal

Explorers always write about their travels when they get home. When you get back to school, complete the sentences below to make your very own explorer's journal!

My African adventure at Marwell Zoo



My favourite African animal was: (DRAW PICTURE)

At the end of the day I felt: happy sleepy hungry excited _____

Marwell Wildlife

African animals at Marwell Zoo

- 1. Serval
- 2. Giraffe
- 3. Roan Antelope
- 4. Bongo
- 5. Scimitar horned oryx
- 6. Grevy's zebra
- 7. Southern white rhino
- 8. Meerkat
- 9. Dorcus Gazelle
- 10. Yellow mongoose
- 11. Ostrich
- 12. Okapi
- 13. Egyptian tortoise
- 14. Pygmy Hippo
- 15. Red River Hog

